

POWER TRANSFORMER MOUNT: WORLD SERIES

VPP36-1560

Electrical Specifications (@25C)

1. Maximum Power: 56.0VA

2. Input: Series: 230VAC, 50/60Hz; Parallel: 115VAC, 50/60Hz 3. Output: Series1: 36.0V CT@ 1.56A; Parallel2: 18.0V @ 3.12A

4. Voltage Regulation: 25% TYP @ full load to no load 5. Temperature Rise: 30C TYP (45C MAX allowed)

6. Insulation Resistance: $100M\Omega$

7. Hipot: 4000VAC between primary to secondary and windings to core.

8. Recommended Fuse³:

Series: Littelfuse p/n 313 2HXP, 2.0A 250V, slow blow, 1/4 x 1 1/4 or, Cooper Bussmann p/n BKMDL-2, 2.0A 250V, 1/4 x 1 1/4 Parallel: Littelfuse p/n 313 4 HXP, 4A 250V, slow blow, 1/4 x 1 1/4 or, Cooper Bussmann p/n BKMDL-4, 4A 250V, 1/4 x 1 1/4

Construction:

Dual bobbin construction with an insulated shroud, both made of a high temperature material that exceeds UL flammability requirements.

Safety:

Since the dual bobbin construction effectively reduces capacitance, electrostatic shielding is not required. World Series Transformers are designed and manufactured to meet the following agency approvals:

Units: In inches







Agency File:

UL: File E53148, UL 5085-1 and 2 (formerly UL 506), General Purpose.

UL: File E65390, UL 5085-1 and 3 (formerly UL1585), Class 2/3.

CSA: File LR 221330. C22.2 NO. 66, General Purpose.

TUV: File R72103639, EN 60950, (IEC950) information Technology Equipment.

A Dimensions:

Н	W	D	А	В	С	ML	MD	MW
1.812	3.0	2.50	0.600	0.300	1.900	-	2.0	2.5

B. PIN DIM.: 0.045 SQ C. WT Lbs.: 1.70

D. Mounting Holes: 0.180 dia. x 4

Connections⁴:

Input: Series - Pin 1 to Pin 6, Jumper Pin 4 to Pin 3

Parallel - Pin 1 to Pin 6, Jumper Pin 1 to Pin 4 and Pin 3 to Pin 6

Output: Series – Pin 7 to Pin 12. Jumper Pin 9 to Pin 10

Parallel – Pin 7 to Pin 12, Jumper Pin 7 to Pin 10 and Pin 9 to Pin 12

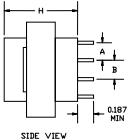
RoHS Compliance: As of manufacturing date February 2005, all standard products meet the requirements of 2011/65/EU, known as the RoHS initiative.

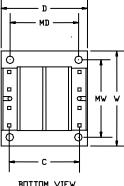
* Upon printing, this document is considered "uncontrolled". Please contact Triad Magnetics' website for the most current version.

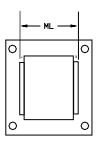
Web: www.TriadMagnetics.com Phone 951-277-0757 Fax 951-277-2757

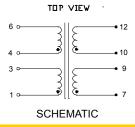
460 Harley Knox Blvd. Perris, California 92571











Publish Date: December 4, 2013

Non-Inherently limited. Class 3.

² Non-Inherently limited. Class 2 not wet, Class 3 wet.

³ Fuse must be used on **secondary** as conditions of acceptability for UL Class2/3 operation.

Primary and secondary windings are designed to be connected in series or parallel. Winding are not intended to be used independently.